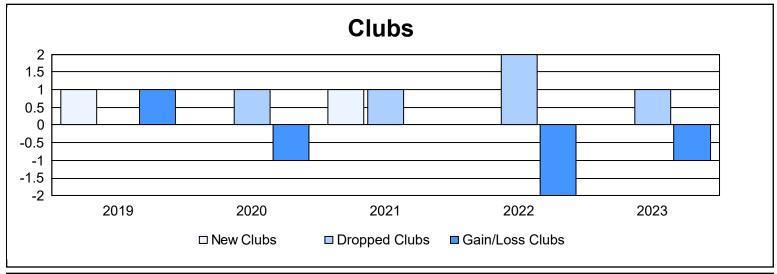
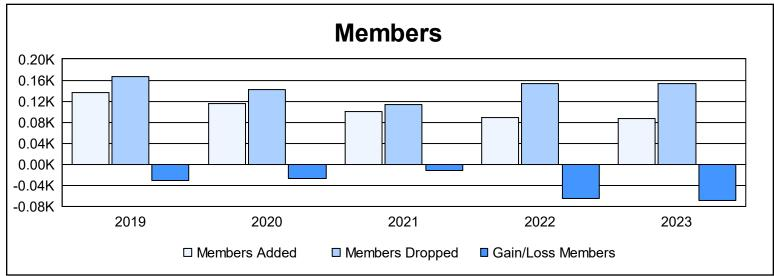
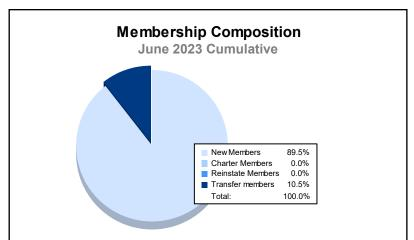
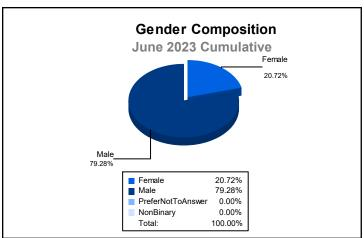
District 111ON As of June 2023 Cumulative

| Year | New Clubs | Dropped Clubs | Gain/ Loss Clubs | New Members | Charter Members | Reinstate Members | Transfer Members | Total Member Added | Total Members Dropped | Gain/ Loss Members |
|-----------|--------------|------------------|------------------------|----------------|--------------------|----------------------|---------------------|--------------------------|-----------------------------|--------------------------|
| 2018-2019 | 1 | 0 | 1 | 97 | 27 | 1 | 12 | 137 | 167 | -30 |
| 2019-2020 | 0 | 1 | -1 | 84 | 1 | 1 | 29 | 115 | 142 | -27 |
| 2020-2021 | 1 | 1 | 0 | 64 | 20 | 3 | 14 | 101 | 113 | -12 |
| 2021-2022 | 0 | 2 | -2 | 71 | 0 | 1 | 16 | 88 | 154 | -66 |
| 2022-2023 | 0 | 1 | -1 | 77 | 0 | 0 | 9 | 86 | 154 | -68 |
| Average | 0 | 1 | -1 | 79 | 10 | 1 | 16 | 105 | 146 | -41 |









MBR0065 Page 2 of 2 5/10/2024 0:26:56PM